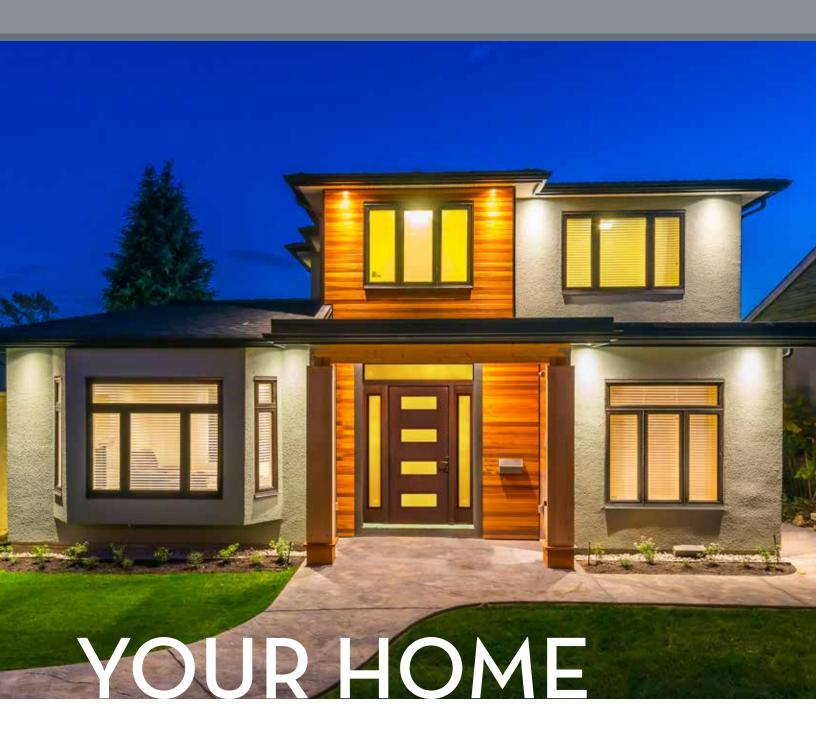


DOORLITE COLLECTION

www.trimlite.com



Homes come in every shape, size and design. So, whether your home is old or new, big or small, Contemporary or Colonial, finding a glass style that compliments what you have is important.

Our designers understand this. They have created designs that are simple to intricate, clear to obscure. This is where solid metals, textured and beveled glass come together to create true works of art. Everyone is different and so are our designs.

Let Trimlite help you create a front entrance that will be the focal point of your home and a true reflection of your taste and style. So now, it's your time to choose.



TABLE OF CONTENTS

Adelaide	Patina	20-21	Royston Patina	34
Artisan	Patina	24-25	Star Brass and Zinc	41
Auburn	Patina	35	Sullivan Sandblast	12
Canterbury	Patina	18-19	Verona Forged Iron	39
Everton	Patina and Zinc	36-37	Waterton Patina	13
Granville	Patina	11	Privacy Guide	4-5
Harlow	Patina	26-27	Specifications	6-7
Hollister	Patina	16-17	Solution Series	42-45
Lexington	Patina	32-33	Retro Series	46-49
Madison	Castlite Glass	29	Internal Blinds Raise, Lower and	Tilt 50-51
Modena	Patina and Zinc	14-15	Venting	52-53
Narrows	Patina	10	Clear One Lites	54
Niagara	Brass, Patina and Zinc	28	Internal Grids	55
Perimeter	Sandblast	8-9	Mix and Match	56
Pinehurst	Forged Iron	38	Frame Profiles	57
Riverton	V-Groove	40	Size Specifications	58

PRIVACY GUIDE

Trimlite offers an extensive line of designs to choose from and the degree of openness or obscurity varies considerably. To help your decision making process we have photographed each design under controlled circumstances so that you can see the difference. With each picture, we have included a number which represents the 'Privacy Level' for that particular design. This number will be referenced on the individual product page as well. Note: this 'guide' is subjective. It should only be used when comparing Trimlite designs.

B: BRASS FI: FORGED IRON P : PATINA Z: ZINC



Clear glass

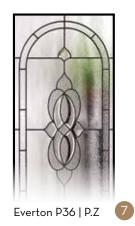


Canterbury P18 | P 8





Adelaide P2O | P 8







Artisan P24 | P



Granville P11 | P



Madison P29







Modena P14 | P.Z





COMPLETELY CLEAR Objects can be clearly seen through the glass from the opposite side.

DIFFUSED/DISTORTED Objects are distorted, but can still be detected from the opposite side.

COMPLETELY OPAQUE Only light will travel through from the opposite side.



Narrows P10 | P





Niagara P28 | B.P.Z 7















Please Note: Due to ongoing product development Trimlite reserves the right to make changes in design, materials and specifications without notice. Please contact your dealer for more information.

Doorlites featured in either smooth (white), woodgrain (stained), or fir (stained) fiberglass doors. Some exceptions apply. Door slabs supplied by Plastpro, inc., a leading manufacturer of fiberglass door products. Contact your dealer for a complete list of Plastpro products available in your area.



DOORLITES | TRIMLITE 5

SPECIFICATIONS

CONSTRUCTION

- Handcrafted, our decorative glass panels stay true to their stained glass roots.
- Our selection of premium art glass and bevels, which makes our designs come to life, are hand cut and fitted. Careful consideration is given to choosing textures, complementing elements are crucial to a design's given appeal.
- Using solid metals, where all of the joints are soldered by hand, ensures the panels will be strong enough to withstand daily use.
- Once assembled, the panel undergoes a thorough cleaning and inspection process. This attention to detail is our assurance of quality to you.

GLASS VARIATION

Decorative pattern glass is handmade. Through this process, slight imperfections or discolourations are inherent characteristics of all handcrafted glass. Bubbles or seeds, slight surface flaws and subtle variations in textures vary depending on the pattern. Some glass patterns, like Swirl and Drawn, are more likely to have these inclusions. They are not considered defects.



Swirl Glass Detail



Drawn Glass Detail

CAMING OPTIONS

Hand soldered metals in 3 finishes. See individual product pages for availability.



Brass Caming Subtle gloss finish that defines luxury and style.



Patina Caming Black satin finish offers a rustic or antique look to your home.



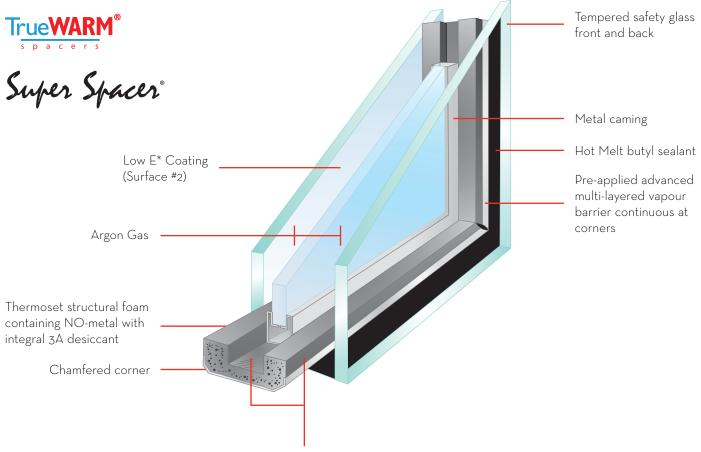
Zinc Caming Brushed chrome appearance brings a contemporary look to your entrance.

INSULATING SYSTEM

All Trimlite Decorative Doorlites are made with Super Spacer[®] Cushion Edge[™], a flexible, U-shaped, silicone foam tape product used to wrap around and cushion our center decorative panel. Featuring a vapor barrier backing, the product used in combination with Hot Melt butyl, provides a superior Warm-Edge seal.

PERFORMANCE FEATURES

- Warm-Edge Benefits: Superior silicone foam insulation, low thermal conductivity
- Silicone Foam Features: Excellent UV resistance and extreme temperature performance
- Dual-Seal Performance: Chamfered corners for increased sealant depth
- Tempered Safety Glass for your piece of mind
- Low E* with Argon Gas for your comfort



Pressure sensitive acrylic adhesive

All Trimlite Doorlites are certified by the National Accreditation and Management Institute, Inc. (NAMI).

All Trimlite products are energy tested. Consult your dealer for specific energy ratings.

Warranties: Our products are covered by separate limited warranties. Please contact your dealer for more information.

SuperSpacer®, TrueWarm[®] and Cushion Edge[™] are all registered trademarks of QUANNEX BUILDING PRODUCTS.

*Our doorlites are available with Low E and Argon. However, some exceptions may apply. Contact your dealer for more details.

Perimeter



1	Perimeter	0836	2236	0848	2248	0764	2064	2264	2280	2203	2208	2215	2515	2217
	Sandblast													

NOTE: Transom and custom sidelites are available. Contact your local dealer for more information.









0848 / 2248 / 0848



0836 / 2236



0764 / 2515*







O880 / 2280 / O880 (8ft entry)

Clear Glass Edge Sandblast Sandblast PRIVACY (9

Privacy Guide. See pages 4 and 5.

 * Shown in the Plastpro Craftsman 6 Panel fiberglass. Only available in 2/10 & 3/0 x 6/8. Not available in steel. Optional matching Dentil Shelf available.

Narrows





0848 / 2248 / 0848



0836 / 2236 / 0836



 $\ast\ast$ Shown in the Plastpro Craftsman 6 Panel fiberglass. Only available in 2/10 & 3/0 x 6/8. Not available in steel. Optional matching Dentil Shelf available.


Granville



0848 / 2248 / 0848



0836 / 2236 / 0836




0764 / 2264 / 0764 with Transom

0764 / 2215* / 0764

Glass Size: 2264 Door: Fiberglass DRSOO Granville 0836 2236 0848 2248 0764 2264 2215

Patina••••NOTE: Transom and custom sidelites are available. Contact your local
dealer for more information.







Privacy Guide. See pages 4 and 5.

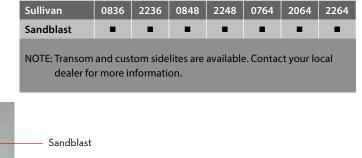
 * Shown in the Plastpro Shaker 3 panel fiberglass door. Available in 2/8, 2/10 & 3/0 x 6/8.

Sullivan



 0848 / 2248 / 0848

Glass Size: 2264 Door: Fiberglass DRGOO





PRIVACY 8

• Privacy Guide. See pages 4 and 5.



0764 / 2064 / 0764

Sandblast


Waterton



0848 / 2248 / 0848



0836 / 2236 / 0836





0764 / 2208 / 0764

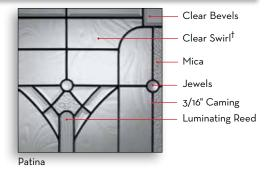


NOTE: Transom and custom sidelites are available. Contact your local dealer for more information.



• Privacy Guide. See pages 4 and 5.

[†] Swirl glass often contains small bubbles/surface imperfections. They are not considered defects. See page 6 for more information.



Modena



NOTE: Transom and custom sidelites are available. Contact your local dealer for more information.

Glass size: 0764 / 2264 Zinc Door: Fiberglass DRSOO Sidelite: Fiberglass SLSOO

Modena








O848 / 2248 / O848 with Transom Zinc

* Shown in the Plastpro Craftsman 6 panel fiberglass door. Only available in 2/10 & 3/0 x 6/8. Not available in steel. Optional matching Dentil Shelf available.

** Shown in the Plastro Shaker 3 panel fiberglass door. Available in 2/8, 2/10 & 3/0 x 6/8.



Mainlites and Sidelites are reversible. Simply rotate the insert to create the look that works for you.




O764 / 2215 Patina (x3)



2515* / 0764 Patina



0764 / 2215** / 0764 Patina



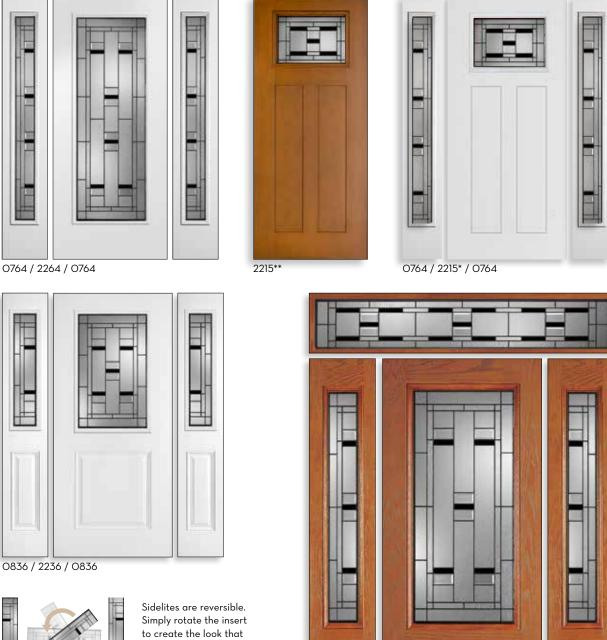


Privacy Guide. See pages 4 and 5.

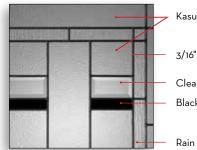
Hollister



Hollister



works for you.



Kasumi

3/16" Caming

Clear Bevels Black

Patina

PRIVACY

Privacy Guide. See pages 4 and 5.

O848 / 2248 / O848 with Transom

* Shown in the Plastpro Shaker 3 panel fiberglass door. Available in 2/8, 2/10 & 3/0 x 6/8.

** Shown in Plastpro Fir Shaker 3 panel fibreglass door. Available in 2/8, 2/10 & 3/0 x 6/8.

Canterbury

Glass size: 0764 / 2264 / 0764 with Transom Door: Fiberglass DRG40 Sidelite: Fiberglass SLGO0

NOTE: Transom and custom sidelites are available. Contact your local dealer for more information.

2248

0764

2264

1842OV 2210C

0848

0836

2236

Canterbury

Patina







0836 / 2236 / 0836

2210C

0848/ 2248 / 0848



3/16" Caming Mica Lava Bevels Clear Ripple Patina



Privacy Guide. See pages 4 and 5.

0764 / 1842OV / 0764

Adelaide



Adelaide



0836 / 2236 / 0836



2515* / 0764



0848 / 2248 / 0848



2210C



0764 / 2264 / 0764 with Transom

 * Shown in the Plastpro Craftsman 6 panel fiberglass door. Only available in $2/10 \& 3/0 \ge 6/8$. Not available in steel. Optional matching Dentil Shelf available.

** Shown as The Plastpro Fir Shaker 3 panel fiberglass door. Available in 2/8, 2/10 & 3/0 x 6/8.



Privacy Guide. See pages 4 and 5.

DOORLITES | TRIMLITE 21





Artisan









2515* / 0764



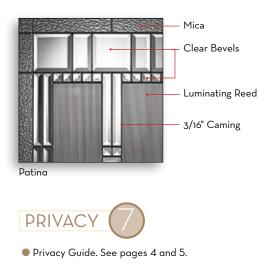
O848 / 2248 / O848 with Transom

* Shown in the Plastpro Craftsman 6 panel fiberglass door. Only available in 2/10 & 3/0 x 6/8. Not available in steel. Optional matching Dentil Shelf available.

** Shown in the Plastpro Shaker 3 panel fiberglass door. Available in 2/8, 2/10 & 3/0 x 6/8.



0880 / 2280 / 0880 (8ft entry)











0764 / 2515* / 0764



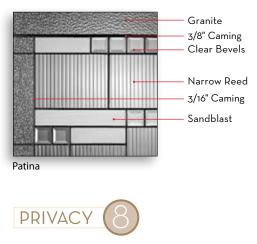
0764 / 2264 / 0764 with Transom

* Shown in the Plastpro Craftsman 6 panel fiberglass door. Only available in 2/10 & 3/0 x 6/8. Not available in steel. Optional matching Dentil Shelf available.

** Shown in the Plastpro Shaker 3 panel fiberglass door. Available in 2/8, 2/10 & 3/0 x 6/8.



2248 / 2248



Privacy Guide. See pages 4 and 5.

Harlow



Niagara







0718 Zinc

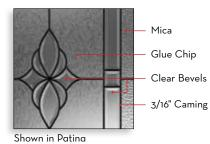
0764 / 1842OV / 0764 with Transom Zinc





221OSB Patina

0836 / 2236 Brass



	0718	0836	2236	0848	2248	0764	1842OV	2210SB		
Brass										
Patina						•				
Zinc										
NOTE: Transom and custom sidelites are available. Contact your local dealer for more information.										

PRIVACY

Privacy Guide. See pages 4 and 5.

Madison



0836 / 2236 / 0836



0848 / 2248 / 0848




0764 / 2264 / 0764



Madison	0836	2236	0848	2248	0764	2264				
Castlite										
NOTE: Transom and custom sidelites are not available for this design.										



• Privacy Guide. See pages 4 and 5.




Glass: Artisan 0764 / 2264 / 0764 Door: DRSOO Sidelite: SLSOO

C. AR

i




▲ Glass: Everton O764 / 842RD / O764 Patina Door: Steel, not available in fiberglass Sidelite: Steel, not available in fiberglass





Lexington



Lexington







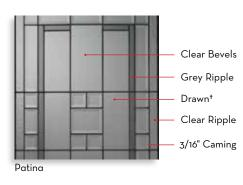




2215**



0836 / 2236 / 0836





• Privacy Guide. See pages 4 and 5.



0764 / 2515* / 0764 with Transom

 * Shown in the Plastpro Craftsman 6 panel fiberglass door. Only available in 2/10 & 3/0 x 6/8. Not available in steel. Optional matching Dentil Shelf available.

** Shown in the Plastpro Shaker 3 panel fiberglass door. Available in 2/8, 2/10 & 3/0 x 6/8.

⁺ Drawn glass often contains surface imperfections. They are not considered defects. Seee page 6 for more information.

Royston





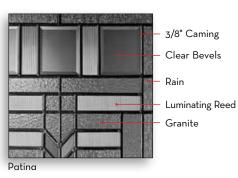








0848 / 2248 / 0848



PRIVACY

Privacy Guide. See pages 4 and 5.

* Shown in the Plastpro Craftsman 6 panel fiberglass door. Only available in 2/10 & 3/0 x 6/8. Not available in steel. Optional matching Dentil Shelf available.

** Shown in the Plastpro Shaker 3 panel fiberglass door. Available in 2/8, 2/10 & 3/0 x 6/8.



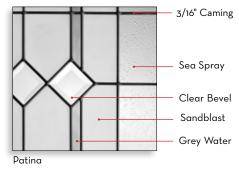
Auburn



* Shown in the Plastpro Craftsman 6 panel fiberglass door. Only available in 2/10 & 3/0 x 6/8. Not available in steel. Optional matching Dentil Shelf available.

** Shown in the Plastpro Shaker 3 panel fiberglass door. Available in 2/8, 2/10 & 3/0 x 6/8

Auburn	0836	2236	0848	2248	0764	2264	2215	2515	2210C		
Patina											
NOTE: Transom and custom sidelites are available. Contact your local dealer for more information.											



Everton



NOTE: Transom and custom sidelites are available. Contact your local dealer for more information.

Glass size: O764 / 1842OV / O764 Patina Door: Fiberglass DRS29 Sidelite: Fiberglass SLSOO

Zinc

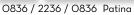


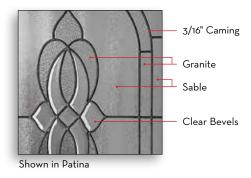
0764 / 0842RD* / 0764 Patina



0848 / 2248 / 0848 Zinc









0764 / 2264 / 0764 with Transom Zinc

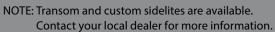


Privacy Guide. See pages 4 and 5.

*Shown in a steel door, Not available in fiberglass

Pinehurst



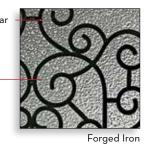


0764 / 2064 / 0764 with Transom



0848 / 2248 / 0848


3/8" Square Bar




Castlite

Privacy Guide. See pages 4 and 5.

Verona



3/8" Round Bar Sandblast



0848 / 2248



• Privacy Guide. See pages 4 and 5.

2264 / 0764



2248 / 2248 with Transom

Verona	0848	2248	0764	2264
Forged Iron		-		

NOTE: Transom and custom sidelites are available. Contact your local dealer for more information.

Riverton

Glass size: O764 / 2515* / O764 Door: Fiberglass DRG6C w/ Dentil shelf Sidelite: Fiberglass SLGOO ►

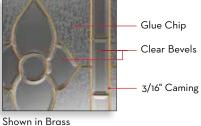


Riverton	0836	2236	0848	2248	0764	2064	2264	2215	2515			
V-Groove												
NOTE: Transom and custom sidelites are not available for this design.												

 * Shown in the Plastpro Shaker three panel fiberglass door. Available in 2/8, 2/10 and 3/0 x 6/8.

Star







Privacy Guide. See pages 4 and 5.

Star	0836	2236	0848	2248	0764	1842OV						
Brass												
Zinc												
NOTE: Transom and custom sidelites are available												

Contact your local dealer for more information.

Solution Series



AT THE INTERSECTION OF FORM AND FUNCTION

Thoughtful, clean lines, simple design, and peace of mind. These guiding principles inspired us to create the Solution Series. The Solution Series is perfect when you want the glass and the door to be the star, while the frame blends seamlessly into the background.

The Solution Series design eliminates any screw holes, so you don't have to worry about gaps or screw plugs. Our patented* technology uses a compression seal and interlocking joints to adhere to your door, creating a powerful bond. The frame is built to resist warping and melting in high heat areas so it can be used with any color finish. Our textured frame comes in two colors to match any stain or paint.

Glass Size: 2208 Rooftop Door: DRSOO

*US Patent Number 9, 617, 779

Solution Series - Product Features



PATENTED FRAME DESIGN



PRODUCT FEATURES

- Available in White or Tan
- Shaker Style Low Profile
- No Screws, Plugs, or Holes
- Textured Vertical Grain Pattern
- Patented Frame System
- Connects Modern, Craftsman, or Mid-Century Architectural Styles
- Available in 10 sizes -- 0764, 0806, 0808, 0836, 2203, 2208, 2210, 2217, 2215, and 2236. 2215 size also available with 3-Lite and 6-Lite SDL Bars.

FRAME DETAIL Side Profile



Front Profile



Solution Series - Glass Options





Mistlite </u>



Chords 😣







Sable 😣



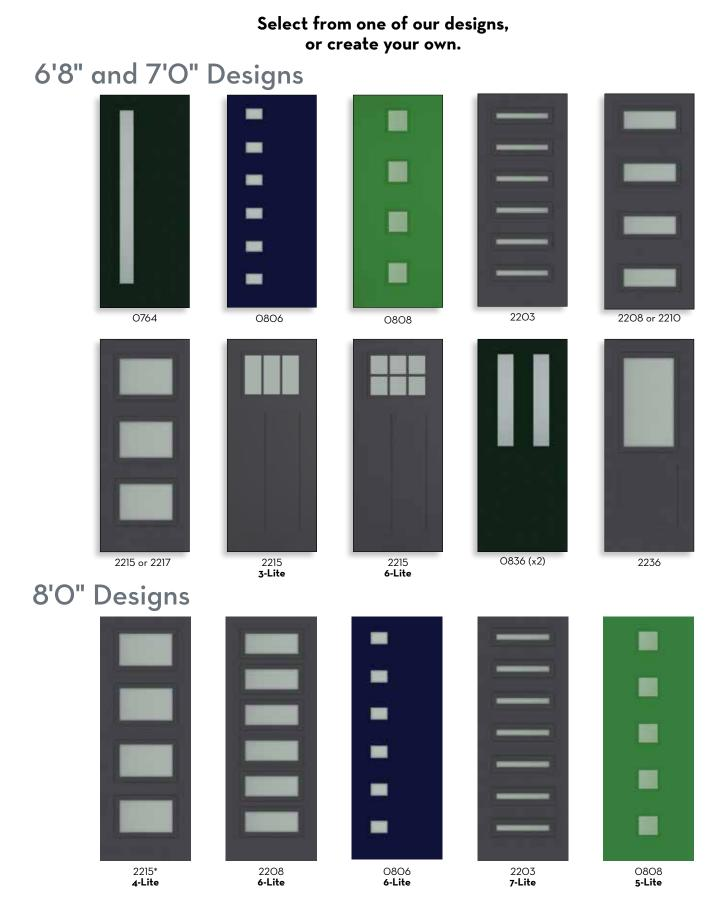


Diffused White Laminate 🛈 (Featuring Laminate Safety Glass)





Glass can be specified with Low-E to improve energy efficiency. Some exceptions may apply. Contact your dealer for more information.



Trimlite offers additional designs in 6'8", 7'0", and 8'0" designs. Contact your dealer for more information.

BALANCING PRIVACY AND DESIGN

Retro is defined as remaking the past. Our Retro Series is an extension of our 1-Lite French Doors that have been remade specifically for our Exterior Doors. We selected our glass designs that balance privacy and design, as we believe your doorlite should always be elegant and safe.

Our glass designs pair perfectly with our standard frame options. And, like decorative designs, these come standard with Low-E and Argon for additional energy efficiency. Although these products may seem new, they are remade for you.

Glass: 2264 Rooftop Door: Fiberglass DRSOO

Retro Series - Product Features

PRODUCT FEATURES

- Frames Available in White or Tan
- Works with any of our Standard Frame Options to fit your home style
- 8 unique glass designs
- 10 Frame Sizes
- Glass patterns suit any architectural style
- Makes a statement from any door opening
- Glass designs offer a variety of privacy settings to suit your needs

Glass<mark>: 076</mark>4 Rooftop Door: Fiberglass DRSOO

DOORLITES | TRIMLITE 47

With Di

Retro Series - Glass Options









Mistlite </u>



Sandblast 9



Diffused White Laminate 🔟 Featuring Laminated Safety Glass



Narrow Reed 8



Sable 🔞



Screen Dot 🧕

Retro Series - Glass Size Options



* Shown in the Plastpro Craftsman 6 panel fiberglass door. Only available in 2/10 & 3/0 x 6/8. Not available in steel. ** Shown in the Plastpro Shaker 3 panel fiberglass door. Available in 2/8, 2/10 & 3/0 x 6/8.

Internal Blinds Between Glass

Glass size: 2280 / 2280 Door: Fiberglass DRSOO

Internal Blinds Between Glass

MAINLITES









2036 or 2236

2248

2064 or 2264

2080 or 2280 (8ft entry)



*Contact your local dealer for complete list of sizes and glass options available in your area.

Venting Doorlites - "EZ" LIFT









2248 2064 Note: "EZ" Vent only available in sizes shown.

Our EZ Lift vent incorporates a spring assist, making it very easy to operate. No more bending down. Simply unlock, and adjust.

- All precision injection molded parts
- Spring assist for easy operation
- Maintenance free
- Cam lock for your piece of mind
- Removable screen
- Full half vent for maximum air flow



Locking Latch



Window Handle for Easy Operation

Venting Doorlites

HALF VENT



- All precision injection molded parts
- Ergonomic handle design combines functionality with a modern look
- Reinforced latch system allows for travel free operation
- Removable screen
- *Note: Contact your dealer for a complete list of grid and glass options available in your area.

VENTING EXTENSIONS

Now you take our standard half vent and make it into a full view insert by adding our unique Venting Extension.



- Extensions interlocks with our 2036 or 2236 creating a full view doorlite
- Venting in middle of door allows for easier operation
- No more damaged screens from pets



Standard Doorlite - One Lites



Want privacy in your doorlite... Consider these obscure glass options NOTE: Obscure options are special order. Please contact your dealer for more information.



Cross Reed 🔞



Pinhead (P516) 9



Delta Frost 🧕



Rain 🧐



Glue Chip 🔞



Travertine 8

Standard Doorlite - Internal Grids







0836 3L



2215** 6L

PRAIRIE



2515* 3L

2236 9L





2248 12L

2210SB 4L



0764 5L





2264 15L

* Shown in the Plastpro Craftsman 6 panel fiberglass door. Only available in 2/10 & 3/0 x 6/8. Not available in steel.

2064 151

** Shown in the Plastpro Shaker 3 panel fiberglass door. Available in 2/8, 2/10 & 3/0 x 6/8.







0836 6L

STANDARD GRIDS

Indicate bar preference when ordering.













2264 9L

SPECIAL ORDER GRIDS

Additional grid options available in various colours, sizes and patterns, contact your dealer for more information



764 / 2064 or 2264 / 764 White Internal Grid

Need more performance in your doorlite... Consider Cardinal LoE²-272 Glass

Available in the clear and white internal grid options, the insulating value of Cardinal's LoE²-272 patented coating is nearly double that of an ordinary insulated glass unit. In winter, LoE²-272 reflects heat back into the room. In summer, it rejects the sun's heat and damaging UV rays. The coating is virtually invisible to the eye yet blocks 84% of the sun's harmful ultraviolet rays. In fact, LoE²-272 is the clearest, highest performing glass you can buy.



Some items are special order. For a complete list of sizes, glass and grid options available in your area, contact your dealer for more information.



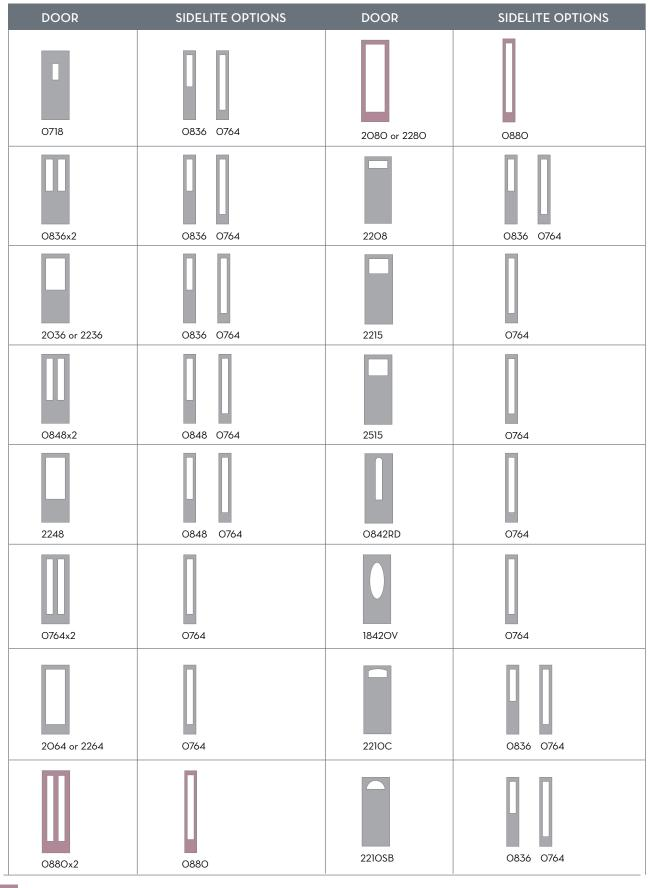






Mix and Match

Design your entrance using the following suggestions as your guide. Contact your dealer for more information.



Indicates an 8-foot High Entrance

RD: Round Top **OV**: Oval **SB**: Sunburst Top **C**: Camber Top

FRAME OPTIONS

Our complete series of "Elite" frames, whether injection moulded or extruded PVC, all have a matching woodgrain with a low profile.

Our Colonial "Plus" PVC frame profile is raised with a smooth (white) or woodgrain (tan) surface. It also comes with the continuous screw strip cover feature.


Our Mid-Century Modern (MCM) frame profile features a clean, contemporary look. It also comes with the continuous screw strip cover feature.

For a more detailed breakdown of our different frame options, please refer to the following:











ELITE WHITE FRAME - This is our Standard Maintenance Free White Frame (Does not require painting). Specifications as follows:

Construction - Injected Moulded Low Profile Surface - Woodgrain Material - White Polypropylene or White PVC Glazing Material - White foam adhesive on both channels (frame to glass & frame to door) or rubber gasket (PVC) Plugs - Used to cover screw holes NOTE: Oval (2057 OV & 1842 OV) and 2214 frame are raised.

ELITE TAN FRAME - This is our Standard Frame for Painting or Staining. Specifications as follows:

Construction - Injected Moulded Low Profile Surface - Woodgrain Material - TAN PC/ABS or Tan PVC Glazing Material - Foam tape on both channels (black two sided tape frame to glass & white one sided tape frame to door) or rubber gasket (PVC) Plugs - Used to cover screw holes NOTE: Oval (2057 OV & 1842 OV) and 2214 frame are raised.

COLONIAL "PLUS" PVC FRAME - This is our Raised Profile PVC Frame Specifications as follows:

Construction - Extruded Raised Profile w/ mechanical joints (glued) Surface - Smooth (White) or Woodgrain (Tan) Material - White PVC (does not require painting) or Tan PVC (for staining or painting) Glazing Material - Co-Extruded colour matched rubber gasket on both channels (frame to glass & frame to door) Strips - Continuous strips to cover screw holes NOTE: Not available in round tops and ovals.

MCM PVC FRAME - This is our Flat Profile PVC Frame Specifications as follows:

Construction - Extruded Flat Profile w/ mechanical joints (glued) Surface - Smooth (White) Material - White PVC (does not require painting) Glazing Material - Co-Extruded colour matched rubber gasket on both channels (frame to glass & frame to door) Strips - Continuous strips to cover screw holes NOTE: Not available in round tops and ovals.

SOLUTION SERIES FRAME - This is our Flat Profile ABS Frame Specifications as follows:

Construction - Injected Moulded Flat Low Profile Surface - Woodgrain Material - White ABS (for painting) or Tan ABC (for staining) Glazing Material- Foam tape on both channels (black two sided tape frame to glass & white one sided tape frame to door) Screwless Frame - No screws, no screw plugs, no screw strips Sizes - 0764, 0806, 0808, 0836, 2203, 2208, 2210, 2217, 2236, 2215 (1-Lite, 3-Lite, & 6-Lite) Only. Please refer to the following guide to confirm what sizes are available in our different product choices. Contact your dealer for product availability in your area.

	NAME	SIZES																														
		PAGE	0718	0836	2236	O848	2248	0764	2064	2264	2203	0806	0808	2215 (3-lite)	2215 (6-lite)	0880 (8ft)	2280 (8ft)	2208	2210	2217	2215	2515	0842RD	1842OV	2210SB	2210C	Transom	Brass	Patina	Zinc	Forged Iron	Privacy
	Adelaide	20						-		-												-										8
	Artisan	24						-	-	-												-					-		-			7
	Auburn	35		-				-		-												-							-			7
	Canterbury	18		-				-		-														-		-	-		-			8
	Everton	36		-				-		-														-			-		-			7
	Granville	11						-		-																	-		-			7
	Harlow	26						-		-																						8
	Hollister	16						-		-																						7
IES	Lexington	32						-		-																						5
DECO SERIES	Madison	29						-		-																						8
Ö	Modena	14						-		-											-	-										7
DEC	Narrows	10		-				-		-												-					-		-			8
	Niagara	28		-				-																-	-		-	-	-	-		7
	Perimeter	8		-				-	-	-								-		-	-						-					8
	Pinehurst	38						-	-	-																	-					9
	Riverton	40						-		-												-										8
	Royston	34						-		-								-			-	-										8
	Star	41						-																						-		4
	Sullivan	12						-	-	-																	-					8
	Verona	39						-		-																	-				-	9
	Waterton	13																-														5
	West Coast	*																												-		6
S	Chords	44,48										-	-	-					-													8
SOLUTION / RETRO SERIES	Diffused White Laminate	44, 48				-			-					-						-							-					10
RO	Mistlite	44, 48						-	-			-	-	-					-	-												8
RET	Narrow Reed	44, 48		-				-	-	-		-	-	-	-			-	-	-							-					8
- z	Rooftop	44, 48						-		-		-	-	-	-			-	-	-												8
TIO	Sandblast	44, 48		-				-	-	-		-	-	-	-			-	-	-							-					9
NTO	Sable	44, 48		-				-	-	-		-	-	-	-			-	-	-							-					8
SO	Screen Dot	44, 48																														9

*West Coast: Not shown in brochure but available for viewing on our website. Contact your dealer for availability.

Note: Due to ongoing product development we reserve the right to make changes in design, materials and specifications without notice.

Transoms: Are available as special order for Deco Series. Exceptions Noted. Please contact your dealer for more information. Available for all Solutions/Retro Series glass.





Canada

WEST surrey, BC T 604.533.4111 TF 877.533.4111 F 604.533.2026

EAST BURLINGTON, ON T 905.335.1559 TF 888.335.1559 F 905.335.6464

DEALER STAMP

USA

 WEST

 RENTON, WA

 T
 425.251.8685

 TF
 800.929.3371

 F
 604.533.2026

EAST ASHTABULA, OH TF 800.929.3371



www.trimlite.com

PRINTED 01-19